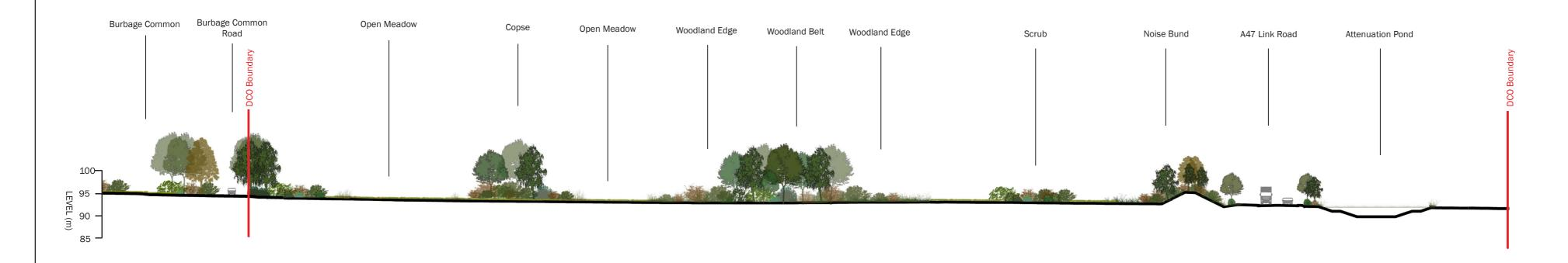
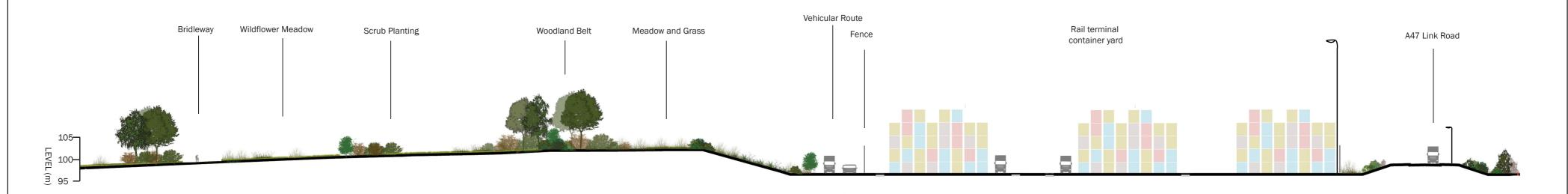
### Section A-A: A47 Link Road and Western Amenity Area



#### Section B-B: Railport Returns Area and Western Amenity Area

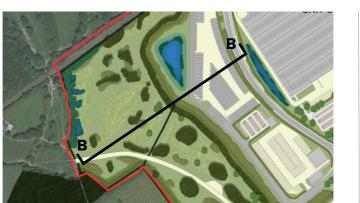


# HINCKLEY NATIONAL RAIL FREIGHT INTERCHANGE

Date	e:	(	)2-11-20	)22	
Paper size:			A2		
Scale:			1:750		
0	10	20	30	40	50 m







APFP Regulation	: 5(2)(a)
Document Ref:	6.3.11.17
Drawing Number	edp3267_d176c
Drawing Status:	DRAFT
Revision:	-
Drawn by:	LTi
Approved by:	FMc

## **▲** TRITAX SYMMETRY

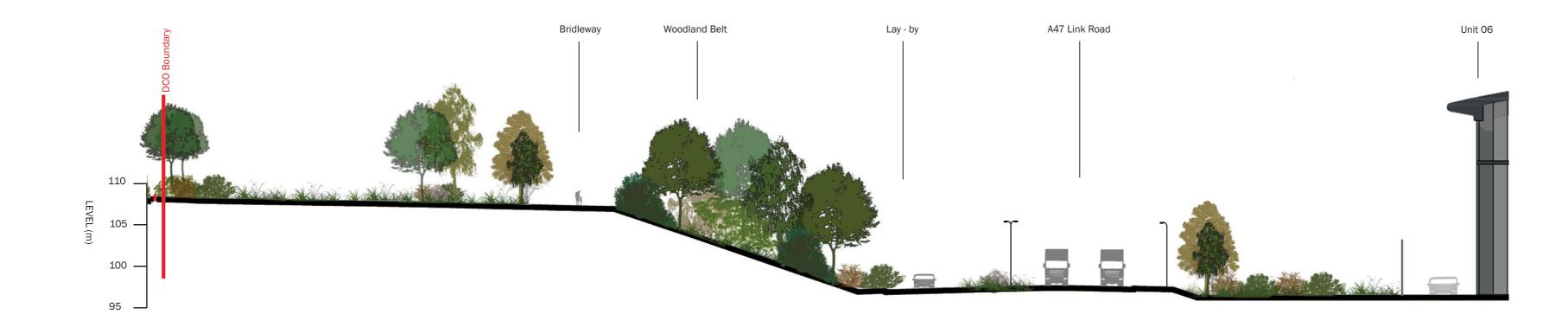
A TRITAX BIG BOX COMPANY

Figure 11.17 - Illustrative Landscape Sections AA to GG

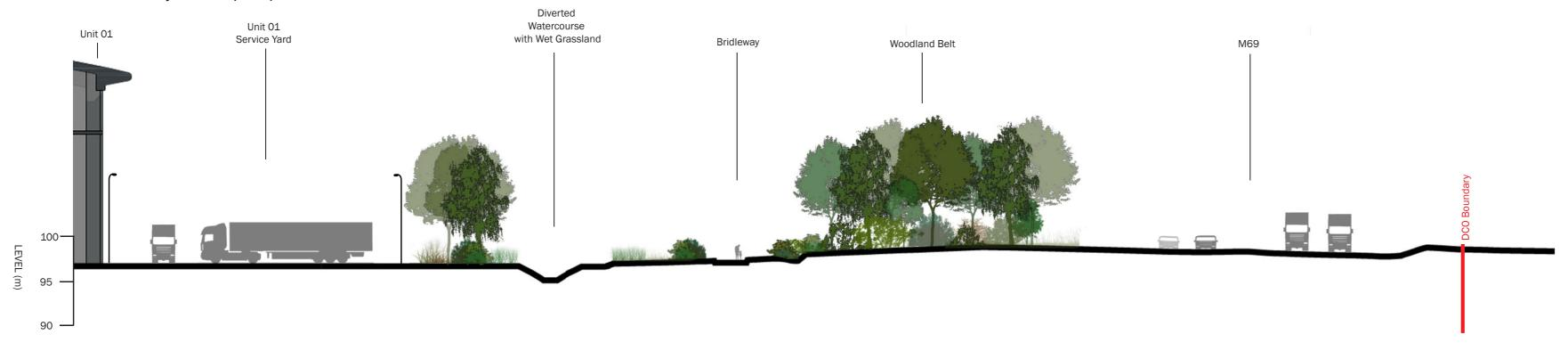
Sheet 1 of 4

© The Environmental Dimension Partnership Ltd.

### Section C-C: Southern Boundary with Castlewood Grassland



### Section D-D: South-Eastern Boundary with M69 (South)



## HINCKLEY NATIONAL RAIL FREIGHT INTERCHANGE

Date: 02-11-2022

Paper size: A2

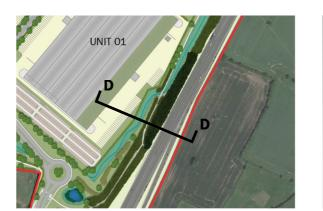
Scale: 1:400

0 4 8 12 16 20 m



© The Environmental Dimension Partnership Ltd.





APFP Regulation: 5(2)(a)

Document Ref: 6.3.11.17

Drawing Number: edp3267\_d176c

Drawing Status: DRAFT

Revision: 
Drawn by: LTi

Approved by: FMc

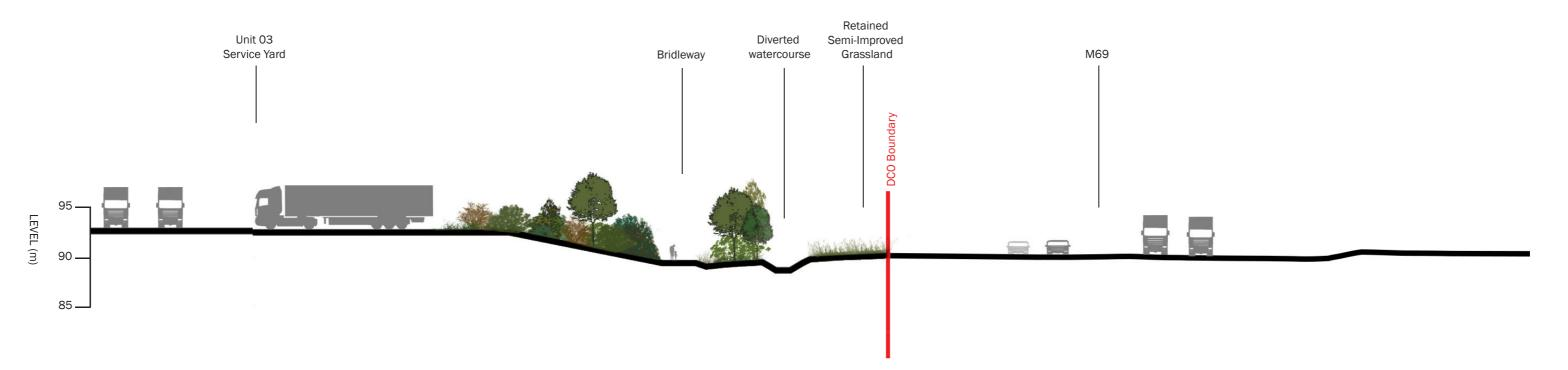
## **▲** TRITAX SYMMETRY

A TRITAX BIG BOX COMPANY

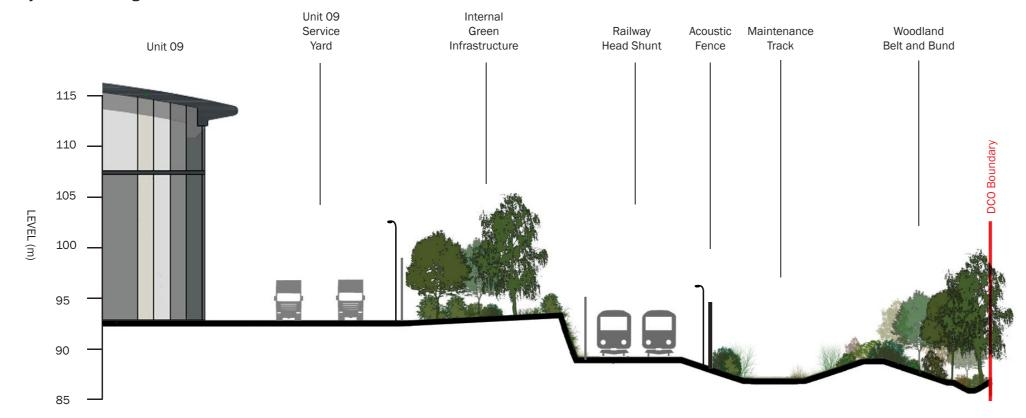
Figure 11.17 - Illustrative Landscape Sections AA to GG

Sheet 2 of 4

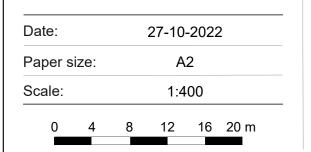
### Section E-E: South-Eastern Boundary with M69 (North)



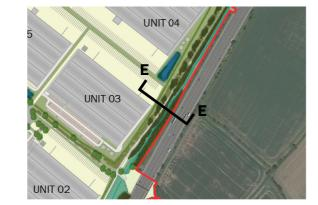
### Section F-F: North-Eastern Boundary with Rail Sidings

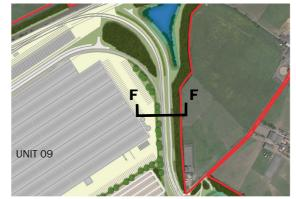


## HINCKLEY NATIONAL RAIL FREIGHT INTERCHANGE









APFP Regulation:	5(2)(a)
Document Ref:	6.3.11.17
Drawing Number:	edp3267_d176c
Drawing Status:	DRAFT
Revision:	-
Drawn by:	LTi
Approved by:	FMc

## **▲** TRITAX SYMMETRY

A TRITAX BIG BOX COMPANY

Figure 11.17 - Illustrative Landscape Sections AA to GG

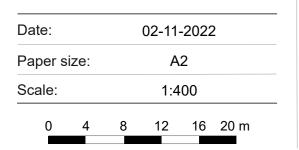
Sheet 3 of 4

© The Environmental Dimension Partnership Ltd.



## HINCKLEY NATIONAL RAIL FREIGHT INTERCHANGE

85 J







APFP Regulation	n: 5(2)(a)
Document Ref:	6.3.11.17
Drawing Number	: edp3267_d176c
Drawing Status:	DRAFT
Revision:	-
Drawn by:	LTi
Approved by:	FMc



Figure 11.17 - Illustrative Landscape Sections AA to GG

Sheet 4 of 4

© The Environmental Dimension Partnership Ltd.